

FY 2023-24 Proposed Sewer Rate Plan

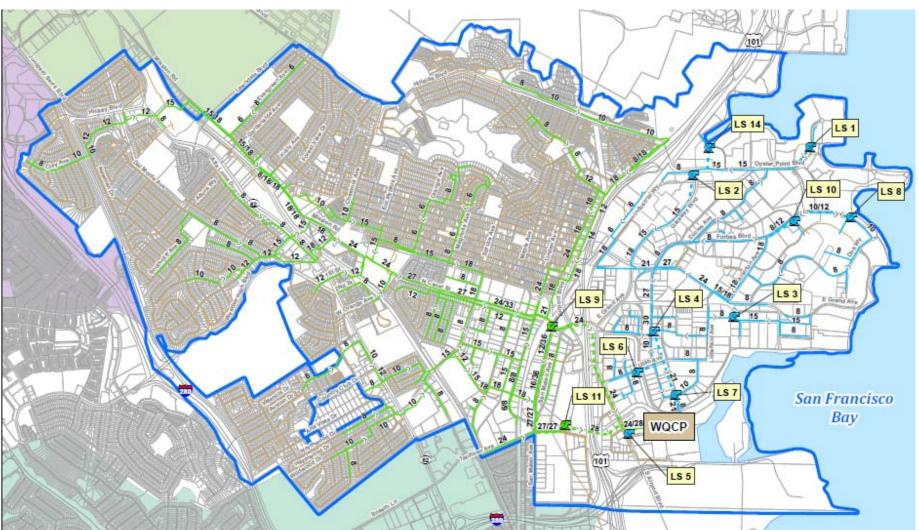
City Council Meeting, June 14, 2023

Presentation Overview

- Sewer Fund Background
- Sewer Rate Plan
- Infrastructure Investments
- Council Questions and Discussion




Sewage Collection System



165 Miles of Sewer Line Connecting All of South San Francisco including Thirteen Major Sewage Pumping Stations

Wastewater Treatment Plant

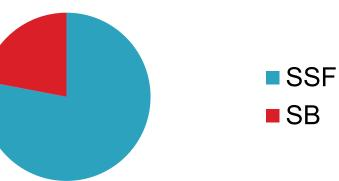


1952



2023

South San Francisco -San Bruno Partnership



Sewer Rate Plan

	<u>FY 2022-23</u>	<u>FY 2023-24</u>	<u>FY 2024-25</u>	<u>FY 2025-26</u>	<u>FY 2026-27</u>
Single Unit	\$768 per EDU	\$791 per EDU	\$815 per EDU	\$839 per EDU	\$864 per EDU
Residential	(2% Increase)	(3% Increase)	(3% Increase)	(3% Increase)	(3% Increase)
Multi-Unit/Trailer	\$691 per EDU	\$712 per EDU	\$734 per EDU	\$755 per EDU	\$778 per EDU
Residential	(2% Increase)	(3% Increase)	(3% Increase)	(3% Increase)	(3% Increase)
Commercial*	(2% Increase)	(3% Increase)	(3% Increase)	(3% Increase)	(3% Increase)

*Minimum commercial rate is tied to Single Unit Residential

Keeping Rates Low

Low-interest CWSRF funding resulting in a lower interest rate on debt service; and

4 million dollars in principal forgiveness

The CWSRF targets critical green infrastructure, energy efficiency improvements, and other environmentally innovative projects.

Impact Fee offset

Impact fees paid by Developers offset rates by \$16.5 million





	Monthly Charge \$	
City/Agency	(Rounded)	
Hillsborough	319	
Burlingame Hills SMD	158	
Crystal Springs CSD	146	
Emerald Lake Hts SMD	143	
Montara WSD	136	
Foster City	127	
Millbrae	120	
San Mateo	119	
San Carlos	117	
West Bay SD (Menlo Park)	107	
Pacifica	97	
Belmont	95	
San Bruno	94	
Redwood City	89	
Half Moon Bay	88	
Fair Oaks SMD	85	
SSF (FY 2023-24: 3% Increase)	66	
Brisbane	57	
Burlingame	56	
East Palo Alto SD	50	
Daly City (NSMCSD)	45	
Bayshore SD	39	

The City's residential sewer rates will remain among the lowest in San Mateo County

Infrastructure Investments



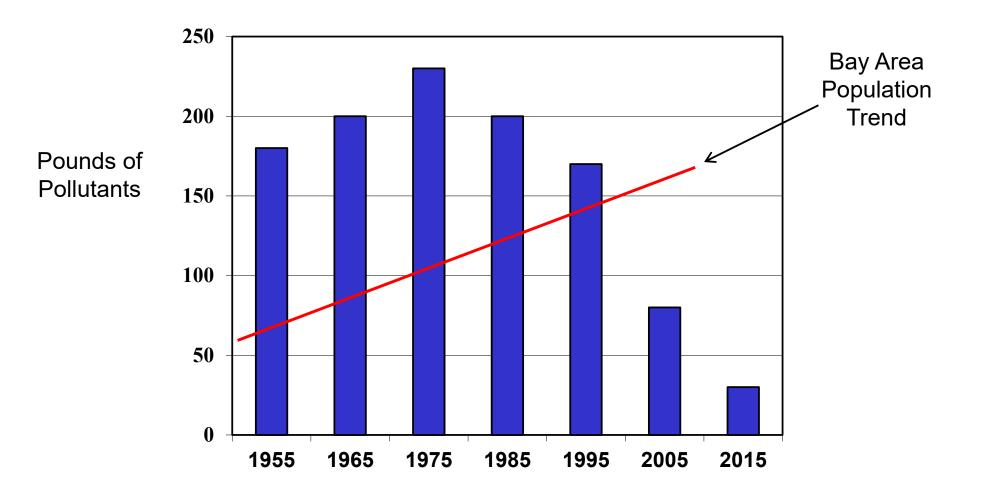








San Francisco Bay



Loadings of Pollutants to the Bay from Sewage treatment Plants vs Population





Questions and Discussion